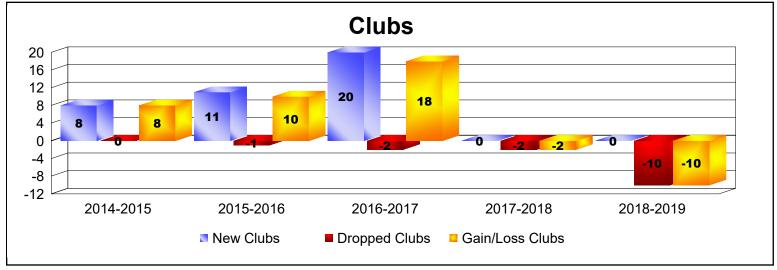
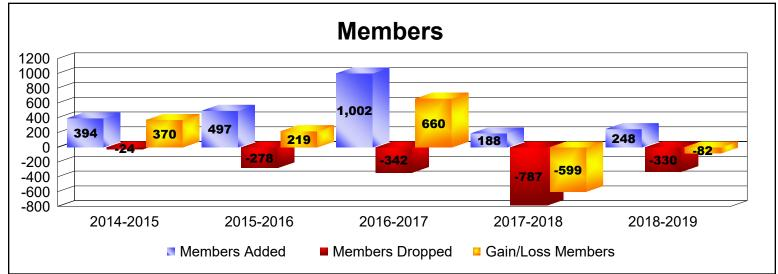
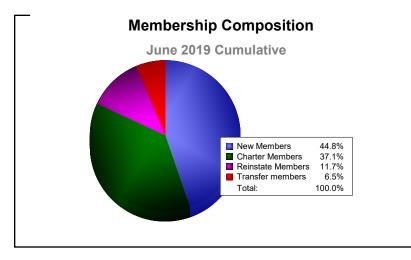
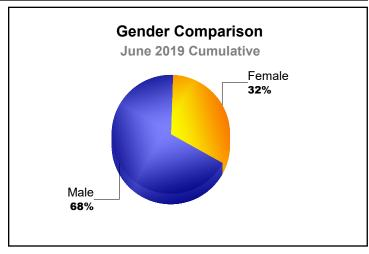
District 394 As of June 2019 Cumulative

Year	New Clubs	Dropped Clubs	Gain/ Loss Clubs	New Members	Charter Members	Reinstate Members	Transfer Members	Total Member Added	Total Members Dropped	Gain/ Loss Members
2014-2015	8	0	8	0	394	0	0	394	-24	370
2015-2016	11	-1	10	70	423	0	4	497	-278	219
2016-2017	20	-2	18	301	682	1	18	1002	-342	660
2017-2018	0	-2	-2	113	54	3	18	188	-787	-599
2018-2019	0	-10	-10	111	92	29	16	248	-330	-82
Average	8	-3	5	119	329	7	11	466	-352	114









MBR0065 Page 1 of 1 10/23/2019 1:29:21PM